

By Brenda Parkes

)A/ I A	
Week A	Week B
Lesson 1: Read book. Discuss words	Lesson 6: Read book placing post it
that the students may not be familiar	notes on random words. Students
with. Talk about the foods that were	predict the missing words as it is being
eaten during each season. Get some	read.
students to recount the story orally.	
	Complete <i>cloze passage worksheet.</i>
Students illustrate some sections from	
the story, then cut and paste these into	
their books in the correct order.	
Use Story sequence worksheets.	
Lesson 2: Read book. Discuss	Lesson 7: Read book. Write a book
sentences making sense. Look at how	about a scarecrow in your garden.
sentences are structured.	
Complete <i>word sequencing</i>	Complete Write a book about a
worksheet.	scarecrow in your garden worksheet
Lesson 3: Read book. Cover some of	Lesson 8: Read Book. Look at the
the NOUNS/VERBS/ADJECTIVES with	beginnings and the endings of
post it notes so the students have to	sentences. Start a sentence, get
guess the word from the context.	students to finish it. Ask some students
	to start a sentence (orally) and
Complete	another student gets to finish the
Matching Nouns and Verbs worksheet	sentence (orally). Complete
OR Nouns and Adjectives worksheet.	beginnings and endings worksheet.
Lesson 4: Read book. Discuss the types	Lesson 9: Read Book. Talk about what
of things that were grown during each	it would be like to be a scarecrow.
season.	
Discuss the things you do during	Write about If I was a
different seasons. Write a recount of	for a day.
something you do during one season	
provided on the worksheet OR draw	Eg. Scarecrow, goat, villager.
your own picture and write a recount	
about it.	
Lesson 5: Read book. Teacher stops	Lesson 10: Read book. Ask questions
at various spots so students can	about the book. Get some students to
read/recall the text. <i>Complete</i>	ask the class some questions.
sentence sequencing worksheet.	Complete <i>comprehension worksheet</i> .





Story Sequence - 1

By Brenda Parkes

Draw a picture about each of the following parts in the story.

Cut them out and paste them into your book in the correct sequence.

Billy the goat lived on a mountain with his family.

The people built scarecrows to keep the goats away.

The goats went into the village and found food to eat.

Each day the goats went down the mountain.





Story Sequence - 2 Page 1 of 2

By Brenda Parkes

Draw a picture about each of the following parts in the story.

Cut them out and paste them into your book in the correct sequence.

Billy the goat lived on a mountain with his family.

Each day the goats walked through the woods.

Each day the goats walked across the bridge.

Each day the goats went down the mountain.





Story Sequence - 2 Page 2 of 2

By Brenda Parkes

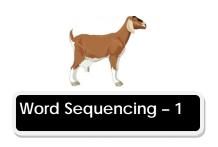
Extension: When you finish, design a fruit orchard and vegetable garden for the goats.

In Autumn, the goats ate apples and olives in the village.

In Summer, the goats at corn.

In Winter, the goats ate bread off the bakers wagon.

In Spring, the goats ate buds from grape vines.






By Brenda Parkes

Write four more words that start with the letter g.

g	g	g	g
3	3	3	9

Cut and paste the words into the correct order to make a sentence that makes sense.

the	Each	day	goats
came	trotting	trot	trot
mountain	•	down	the





By Brenda Parkes

Write four more words that rhyme with goat.

b	
---	--

Cut and paste the words into the correct order to make a sentence that makes sense.

plan	lan They with		qp	
а	•	came	•	
They	frighten	built	to	
goats	away	the	scarecrows	





Matching Nouns & Adjectives - 1

By Brenda Parkes

Match the NOUNS and ADJECTIVES by using matching colours to colour with. Then cut and paste them into your book by placing each noun next to the adjective that matches it from the story.

olives	juicy	
goat	crusty	
corn	ripe	
apples	white	
bread	ripe	

Write your own ADJECTIVES to match these ones. (At the bottom write a noun & adjective)

lettuce	
beans	
carrots	
pears	



Matching Nouns & Adjectives - 2

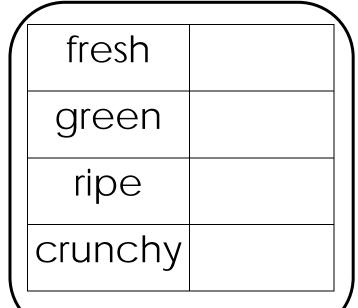
By Brenda Parkes

Match the NOUNS and ADJECTIVES by writing (or pasting) the correct word in the space provided. Then cut and paste them into your book.

mountain	
apples	
olives	
corn	
bread	

ripe	rocky	juicy	ripe	crusty
------	-------	-------	------	--------

Write your own NOUNS or ADJECTIVES to match these ones.



/		
		grass
	b	ridge
	f	orest
	Vi	llager



Summer

The No Goat Zone

By Brenda Parkes



Autumn

Choose one of these seasons and write a recount of something you have done during that time of year. Describe what you were wearing, the weather, why you did it.

Winter	Spring




By Brenda Parkes



Write a recount - 2

	does it, why yo	



By Brenda Parkes



Cut and paste each line into the correct order to make sense.

They trotted into the village in search of food.

trot, trot, trotting down the mountain . . .

and trot, trot, trotting over the bridge.

Each day, the goats came

trot, trot, trotting through the woods . . .





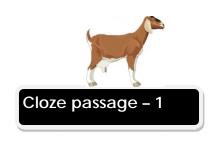




By Brenda Parkes

Cut and paste the sentences into the correct order to make sense.

buds from grape vines.
crusty bread from the baker's wagon.
rows of ripe corn.
In autumn, the goats feasted on
In summer, the goats munched
In winter, the goats chomped on
In spring, the goats nibbled
juicy apples and ripe olives.





By Brenda Parkes



High on a _	mountain, a big white billy go	oat
named	and his family made their home. Ea	ach
	the goats came trot,, trotting dov	۷n
the	trot trot trotting through the)
	and trot, trot, trotting	
the bridge.	hey trotted into the village in search of	
	·	

mountain	day	over	trot
Billy	food	rocky	woods





By Brenda Parkes



Write in the missing words

In autumn, the g	oats feasted on juicy	and ripe olives. In winter,		
goats chomped	on crusty bread from the	wagon. In	spring, the goats	
	buds from grape vines. In	, the goats	s munched rows of	
ripe corn	and his family were very h	nappy. But the	were	
	! They came up v	vith a	They built	
	to frighten the goats a	iway. But the	ate the	
scarecrows, too!				

Use these words to help you fill in the missing words.

baker's	Billy	the	HAPPY
nibbled	apples	scarecrows	summer
NOT	goats	villagers	plan

For an extra challenge, fold the words under and try to work out the missing words yourself.



Write a book - 1

By Brenda Parkes

Write a book about a scarecrow in your garden. Tell us what he looks like and how he keeps things out of your garden. What does he keep out of your garden?

1
Illustrate one of your sentences:
1
Illustrate one of your sentences:





Write a book – 2 By Brenda Parkes

Write a book about a scarecrow in your garden. Tell us what he looks like and how he keeps things out of your garden. What does he keep out of your garden?

Illustrate one of your sentences:
 1
Illustrate one of your sentences:



Beginnings and endings - 1

By Brenda Parkes

Match the beginning of the sentence with the end by using matching colours to colour with.

In summer, the goats munched	on juicy apples and ripe olives.
But the goats	for Billy and his family.
In autumn, the goats feasted	buds from grape vines.
The villagers built a garden	rows of ripe corn.
In spring, the goats nibbled	ate the scarecrows too!

Write your own beginning and endings for these sentences.

The fat goat	
	on the green hill.
We looked out over	
	and they were happy then.

Illustrate one of your	sentences:		





Beginnings and endings - 2

But had

By Brenda Parkes

Match the beginning of the sentence with the end by writing the correct ending.

	That night the villagers					
	and trot, trot, trot over					
	Fearfully, they watched,					
	They were sure they h	ad				
		T				
wo	endering what was happening.	they		slept soundly.	Solved their problem.	The bridge.
Wr	ite your own beginning and ending	s for th	iese sen	tences:		
	The farmer	_				
					will be	a fun day.
	The scarecrow had					
					was brown	and white.
	Everyone liked					
					a long v	way away.
	We all looked for					
	Illustrate one of your sentence	:S:				



By Brenda Parkes

If I was a _____ for a day.





Write an acrostic poem about scarecrows.

S	
C	
R	
[5]	
C	
W	
S	



By Brenda Parkes



Answer the following questions.

- 1. Where did Billy live?
- 2. Where did the goats go at the bottom of the mountain?
- 3. What was the bridge made of?
- 4. Why was the baker angry?
- 5. Did the scarecrows scare the goats away?

Through the	The goats ate	stone	Yes / no	On a rocky
woods	his bread.			mountain



By Brenda Parkes



Answer the following questions.

- 1. What word describes the mountain that Billy lived on?
- Where did the goats go just before they trotted into the village?
- 3. How many goats were there?
- 4. What shop was next door to the bakery (Panaderia)?
- 5. What type of animal was towing the baker's wagon?
- 6. What did the goats nibble in spring time?
- 7. Why did the goats eat the scarecrows?
- 8. What was written on the sign of the new garden?









